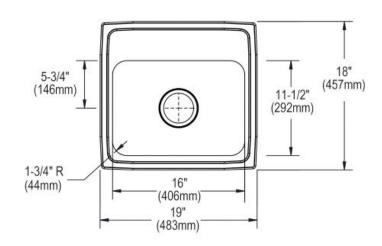
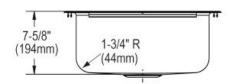


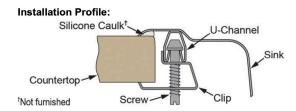
## STAINLESS STEEL SINK (SSS-1918)

- REPAIRABLE FINISH: Finish is scratch resistant to heavy-duty use. Deep scratches are repairable. Lustrous grain reflects light evenly for high shine.
- DROP-IN INSTALLATION: Sink is designed for drop-in installation to make the sink a focal point of your room.
- 18-GAUGE STAINLESS STEEL: Highest quality 18-gauge thickness and Type 304 stainless steel for lasting durability, performance and lustrous beauty.
- QUIET: Sound-deadening pad(s) minimizes sound and vibration for a quieter time at the sink.
- U-CHANNEL INSTALLATION: Mounting clips placed inside the channel before installation mean less time under the sink for an easier install.
- MADE IN THE USA
- DRAIN OPENING: Sink drain opening measures 3 ½".
- CABINET SIZE: Minimum cabinet size for this sink is 24".
- FAUCET HOLES: A single 1 ½" faucet hole is standard. More holes are available on request.









**Cutout Dimensions for Drop-in Installation:** 

18 % " x 17 % " (467mm x 441mm) with 1 ½" (38mm) corner radius

PS - SSS-1918 - v.1.1