



# BENCH HIGH BASE CABINET WL-4852R

Teclab builds modular cabinetry of superior strength, thanks to twin full-perimeter frames. We also set door and drawer faces into the cabinet shell to protect the contents from spills.



## **WL-4852R FEATURES**

## One "D" door, one "D" panel base cabinet.

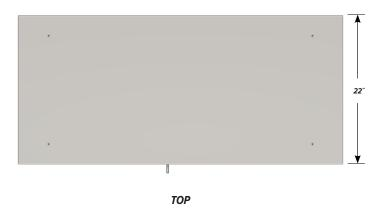
Cabinet Dimensions: 48" wide, 35  $\frac{1}{2}$ " high, 22" deep

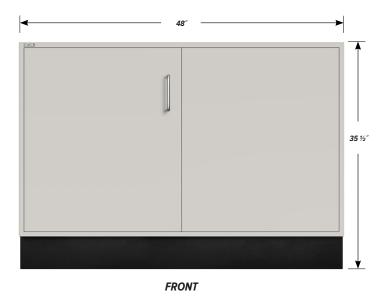
#### "D" Door

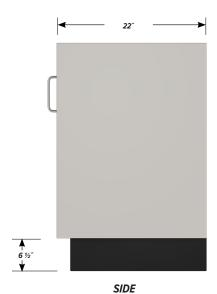
Door Face Dimensions: 23 1/4" w, 27 3/16" h, 1" thick.

#### "D" Pane

Panel Dimensions: 23 1/4" w, 27 3/16" h, 1" thick.







PD - WL-4852R - v.2.0