

# BENCH HIGH BASE CABINET WL-4838

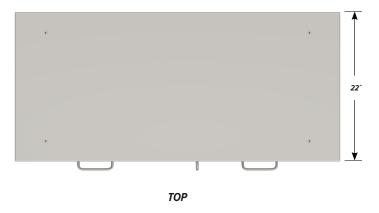
Teclab builds modular cabinetry of superior strength, thanks to twin full-perimeter frames. We also set door and drawer faces into the cabinet shell to protect the contents from spills.



## **WL-4838 FEATURES**

One full width "B" drawer, three half width "B" drawer, one "C" door base cabinet.

Cabinet Dimensions: 48" wide, 35 1/2" high, 22" deep



### "B" Drawer (full width)

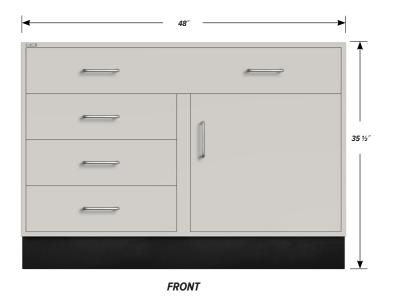
Drawer Face Dimensions: 46 %" w, 6 11/16" h, 1" thick. Drawer Body Inside Dims.: 43 %" w, 5" h, 19 1/2" deep. Weight Capacity: 75 lbs.

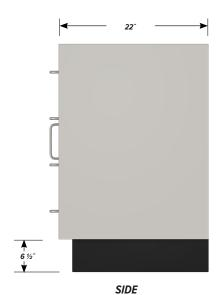
### "B" Drawer (half width)

Drawer Face Dimensions: 22 %" w, 6 11/16" h, 1" thick. Drawer Body Inside Dims.: 19 %" w, 5" h, 19 1/2" deep. Weight Capacity: 75 lbs.

#### "C" Door with Left Hand Pull

Door Face Dimensions: 22 3/8" wide, 20 3/8" high, 1" thick.





PD - WL-4838 - v.2.0