

BENCH HIGH BASE CABINET WL-4832


Teclab builds modular cabinetry of superior strength, thanks to twin full-perimeter frames. We also set door and drawer faces into the cabinet shell to protect the contents from spills.



WL-4832 FEATURES

One full width "B" drawer, four half width "A" drawer, four half width "B" drawer base cabinet.

Cabinet Dimensions: 48" wide, 35 1/2" high, 22" deep



"B" Drawer (full width)


Drawer Face Dimensions: 46 %" w, 6 11/16" h, 1" thick. Drawer Body Inside Dims.: 43 %" w, 5" h, 19 1/2" deep. Weight Capacity: 75 lbs.

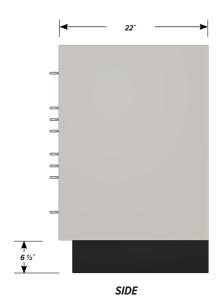
"A" Drawer (half width)

Drawer Face Dimensions: 22 %" wide, 3 1/4" high, 1" thick. Drawer Body Inside Dims.: 19 1/4" w, 2" h, 19 1/4" deep. Weight Capacity: 75 lbs.

"B" Drawer (half width)

Drawer Face Dimensions: 22 %" w, 6 $1\frac{1}{16}$ " h, 1" thick. Drawer Body Inside Dims.: 19 %" w, 5" h, 19 $\frac{1}{2}$ " deep. Weight Capacity: 75 lbs.





PD - WL-4832 - v.2.0