

BENCH HIGH BASE CABINET WL-4818

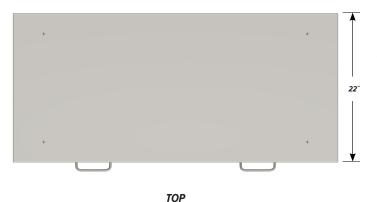
Teclab builds modular cabinetry of superior strength, thanks to twin full-perimeter frames. We also set door and drawer faces into the cabinet shell to protect the contents from spills.



WL-4818 FEATURES

Two "A" drawer, three "B" drawer base cabinet.

Cabinet Dimensions: 48" wide, 35 1/2" high, 22" deep




"A" Drawer (full width)

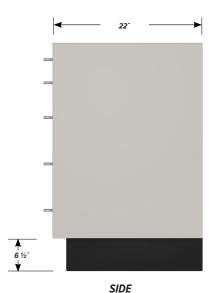
Drawer Face Dimensions: 46 % " wide, 3 $1\!\!/\!\!4$ " high, 1" thick. Drawer Body Inside Dims.: 43 $7\!\!/\!\!8$ " w, 2" h, 19 $1\!\!/\!\!2$ " deep. Weight Capacity: 75 lbs.

Top "A" drawer can be replaced with a writing surface.

"B" Drawer (full width)

Drawer Face Dimensions: 46 %" w, 6 $^{11}/_{16}$ " h, 1" thick. Drawer Body Inside Dims.: 43 %" w, 5" h, 19 1%" deep. Weight Capacity: 75 lbs.





PD - WL-4818 - v.2.0