

BENCH HIGH SINK CABINET WL-4807

Teclab builds modular cabinetry of superior strength, thanks to twin full-perimeter frames. We also set door and drawer faces into the cabinet shell to protect the contents from spills.

WL-4807 FEATURES

One "B" panel, two "C" door base cabinet.


Cabinet Dimensions: 48" wide, 35 1/2" high, 22" deep

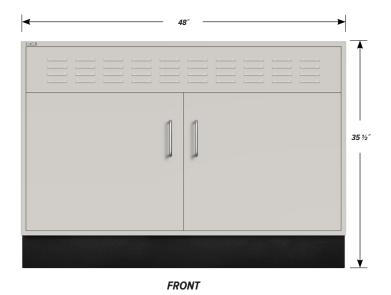
"B" Panel

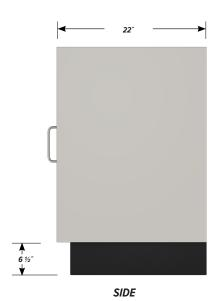
Dimensions: 46 3/8" wide, 6 11/16" high, 1" thick.

"C" Door

Door Face Dimensions: 23 1/4" wide, 20 3/8" high, 1" thick.







PD - WL-4807 - v.2.0