

ISLAND BASE CABINET WL-4605-I

Teclab builds modular cabinetry of superior strength, thanks to twin full-perimeter frames. We also set door and drawer faces into the cabinet shell to protect the contents from spills.

WL-4605 FEATURES

Two "A" drawer, three "B" drawer base cabinet.

Cabinet Dimensions: 46" wide, 35 1/2" high, 22" deep

NOTE:

Island Cabinets are also available with standard full-width bases for use when not positioned at the end of an island.

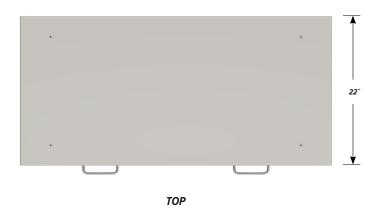
"A" Drawer


Drawer Face Dimensions: 44 %" wide, 3 %" high, 1" thick. Dwr. Body Inside Dims.: 41 %" wide, 2" high, 19 %" deep. Weight Capacity: 75 lbs.

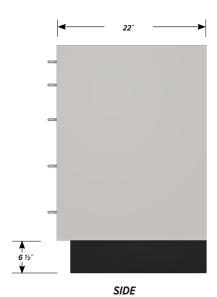
"B" Drawer

Drawer Face Dimensions: 44 %" wide, 6 $^{11}/_{16}$ " high, 1" thick

Dwr. Body Inside Dims.: 41 %" wide, 5" high, 19 $\frac{1}{2}$ " deep. Weight Capacity: 75 lbs.







PD - WL-4605 - v.2.1