

# ISLAND SINK CABINET WL-4601-I

Teclab builds modular cabinetry of superior strength, thanks to twin full-perimeter frames. We also set door and drawer faces into the cabinet shell to protect the contents from spills.

### **WL-4601 FEATURES**

One "B" panel, two "C" door base cabinet.

Cabinet Dimensions: 46" wide, 35 1/2" high, 22" deep

### NOTE:


Island Cabinets are also available with standard full-width bases for use when not positioned at the end of an island.


## "B" Panel

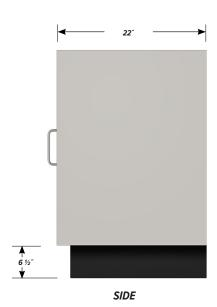
Panel Face Dimensions: 44 3/8" wide, 6 11/16" high, 1" thick.

#### "C" Door

Door Face Dimensions: 22 1/4" wide, 20 3/8" high, 1" thick.







PD - WL-4601 - v.2.1