

BENCH HIGH BASE CABINET WL-3639


Teclab builds modular cabinetry of superior strength, thanks to twin fullperimeter frames. We also set door and drawer faces into the cabinet shell to protect the contents from spills.

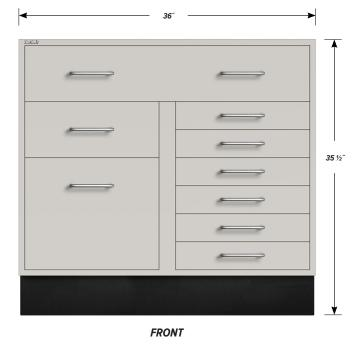


WL-3639 FEATURES

One full width "B" drawer, six half width "A" drawer, one half width "B" drawer, one half width "C" drawer base cabinet.

Cabinet Dimensions: 36" wide, 35 1/2" high, 22" deep





"B" Drawer (full width)

Drawer Face Dimensions: $34 \frac{3}{6}$ " w, $6 \frac{11}{16}$ " h, 1" thick. Drawer Body Inside Dims.: $31 \frac{7}{6}$ " w, 5" h, $19 \frac{1}{2}$ " deep. Weight Capacity: 75 lbs.

"A" Drawer (half width)

Drawer Face Dimensions: $16 \frac{3}{6}$ " wide, $3 \frac{1}{4}$ " high, 1" thick. Drawer Body Inside Dims.: $13 \frac{7}{6}$ " w, 2" h, $19 \frac{1}{2}$ " deep. Weight Capacity: 75 lbs.


"B" Drawer (half width)

Drawer Face Dimensions: $16 \frac{3}{10}$ " w, $6 \frac{11}{16}$ " h, 1" thick. Drawer Body Inside Dims.: $13 \frac{7}{6}$ " w, 5" h, $19 \frac{1}{2}$ " deep. Weight Capacity: 75 lbs.

"C" Drawer (half width)

Drawer Face Dimensions: 16 ³/₈" wide, 13 ¹/₂" high, 1" thick. Drawer Body Inside Dims.: 13 ⁷/₈" w, 9 ¹/₂" h, 19 ¹/₂" deep. Weight Capacity: 75 lbs.

All "C" drawers accept standard hanging files with the addition of our Hanging File Adapter Kit.



PD - WL-3639 - v.2.0