

BENCH HIGH BASE CABINET WL-3633

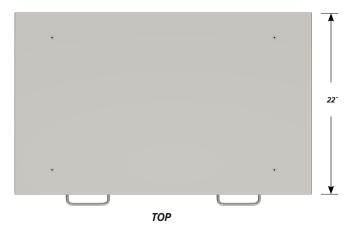
Teclab builds modular cabinetry of superior strength, thanks to twin full-perimeter frames. We also set door and drawer faces into the cabinet shell to protect the contents from spills.

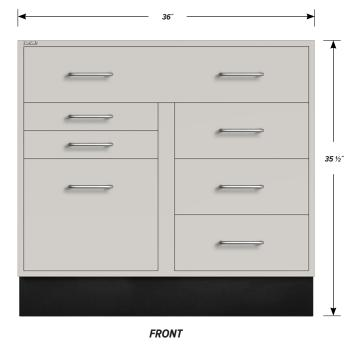


WL-3633 FEATURES

One full width "B" drawer, two half width "A" drawer, three half width "B" drawer, one half width "C" drawer base cabinet.

Cabinet Dimensions: 36" wide, 35 1/2" high, 22" deep





"B" Drawer (full width)

Drawer Face Dimensions: 34 %" w, 6 11/16" h, 1" thick. Drawer Body Inside Dims.: 31 %" w, 5" h, 19 1/2" deep. Weight Capacity: 75 lbs.

"A" Drawer (half width)

Drawer Face Dimensions: 16 %" wide, 3 14" high, 1" thick. Drawer Body Inside Dims.: 13 16" w, 2" h, 19 19" deep. Weight Capacity: 75 lbs.

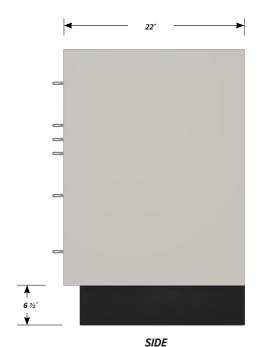
"B" Drawer (half width)

Drawer Face Dimensions: 16 %" w, $6 \frac{11}{16}$ " h, 1" thick. Drawer Body Inside Dims.: 13 %" w, 5" h, $19 \frac{1}{2}$ " deep. Weight Capacity: 75 lbs.

"C" Drawer (half width)

Drawer Face Dimensions: 16 %" w, 13 ½" h, 1" thick. Drawer Body Inside Dims.: 13 %" w, 9 ½" h, 19 ½" deep. Weight Capacity: 75 lbs.

All "C" drawers accept standard hanging files with the addition of our Hanging File Adapter Kit.



PD - WL-3633 - v.2.0