

# BENCH HIGH BASE CABINET WL-3628

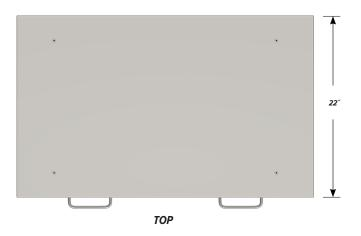
Teclab builds modular cabinetry of superior strength, thanks to twin full-perimeter frames. We also set door and drawer faces into the cabinet shell to protect the contents from spills.

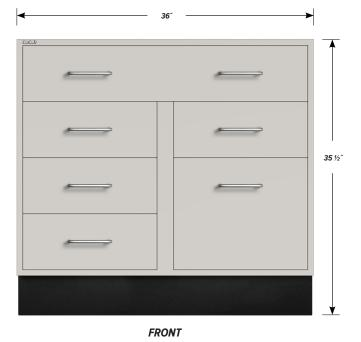


## **WL-3628 FEATURES**

One full width "B" drawer, four half width "B" drawer, one half width "C" drawer base cabinet.

Cabinet Dimensions: 36" wide, 35 1/2" high, 22" deep





## "B" Drawer (full width)

Drawer Face Dimensions: 34 %" w, 6 11/16" h, 1" thick. Drawer Body Inside Dims.: 31 %" w, 5" h, 19 1/2" deep. Weight Capacity: 75 lbs.


# "B" Drawer (half width)

Drawer Face Dimensions: 16 %" w, 6 11/16" h, 1" thick. Drawer Body Inside Dims.: 13 %" w, 5" h, 19 1/2" deep. Weight Capacity: 75 lbs.

## "C" Drawer (half width)

Drawer Face Dimensions: 16 %" w, 13 1/2" h, 1" thick. Drawer Body Inside Dims.: 13 7/8" w, 9 1/2" h, 19 1/2" deep. Weight Capacity: 75 lbs.

All "C" drawers accept standard hanging files with the addition of our Hanging File Adapter Kit.



PD - WL-3628 - v.2.0