

# BENCH HIGH BASE CABINET WL-3003

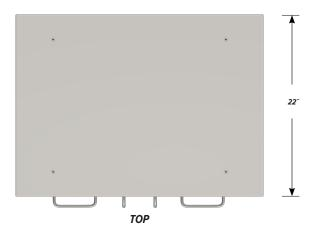
Teclab builds modular cabinetry of superior strength, thanks to twin full-perimeter frames. We also set door and drawer faces into the cabinet shell to protect the contents from spills.

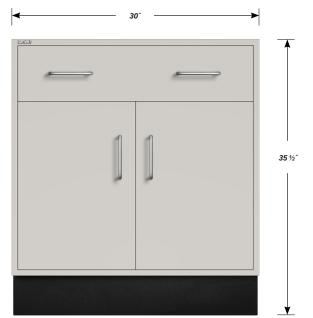


## **WL-3003 FEATURES**

### One "B" drawer, two "C" door base cabinet.

Cabinet Dimensions: 30" wide, 35 1/2" high, 22" deep





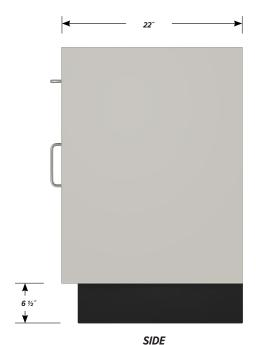
**FRONT** 

#### "B" Drawer

Drawer Face Dimensions: 28 % " wide, 6  $^11/_{16}$  " high, 1" thick. Drawer Body Inside Dimensions: 25  $7/\!\!6$  " w, 5" h, 19  $1/\!\!2$  " deep. Weight Capacity: 75 lbs.

#### "C" Door

Door Face Dimensions: 14 1/4" wide, 20 3/8" high, 1" thick.



PD - WL-3003 - v.2.0