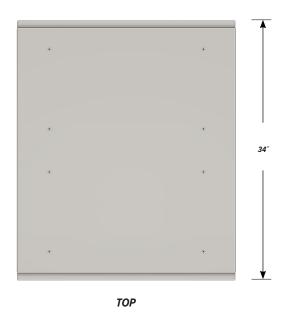


DOUBLE SIDED BASE CABINET DC-3016-36

Teclab Base Cabinets are constructed of only top quality, heavy-duty, furniture-grade, cold-rolled steel, double-braced and welded at all critical joints; twin full-perimeter frames formed of heavy gauge steel, welded to provide strength and rigidity; heavy-duty drawers that glide effortlessly on precision steel ball bearings; cabinet doors that open and close with authority and precision using self-closing hinges; brushed aluminum pulls that are recessed for clean lines and unobtrusive operation; durable, textured paint finish, in a wide selection of mar-resistant, easy-to-clean colors.



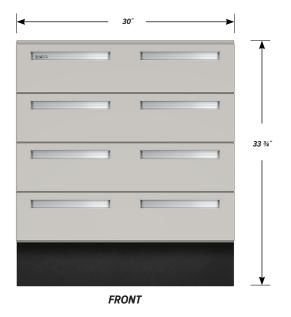
DC-3016-36 FEATURES

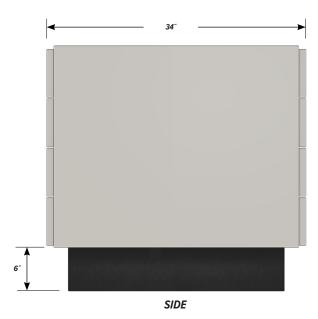
Four "B" drawers on each side.

Cabinet Dimensions: 30" wide, 33 3/4" high, 34" deep

"B" Drawer

Drawer Face Dimensions: 30" wide, 6 $^{11/16}$ " high, 1" thick. Drawer Body Inside Dims.: 27" wide, 5" high, 17 $^{1/2}$ " deep. Weight Capacity: 75 lbs.





PD - DC-3016-36 - v.1.3