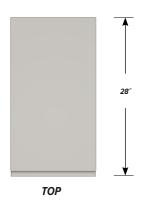


STACKED BASE CABINET C-6001-15

Teclab Base Cabinets are constructed of only top quality, heavy-duty, furniture-grade, cold-rolled steel, double-braced and welded at all critical joints; twin full-perimeter frames formed of heavy gauge steel, welded to provide strength and rigidity; heavy-duty drawers that glide effortlessly on precision steel ball bearings; cabinet doors that open and close with authority and precision using self-closing hinges; brushed aluminum pulls that are recessed for clean lines and unobtrusive operation; durable, textured paint finish, in a wide selection of mar-resistant, easy-to-clean colors.





C-6001-15 FEATURES

Four "A" drawers, two "B" drawers, two "C" drawers base cabinet. Cabinet Dimensions: 15" wide, 61 ½" high, 28" deep

"A" Drawer

Drawer Face Dimensions: 15" wide, 3 $\frac{1}{4}$ " high, 1" thick. Drawer Body Inside Dimensions: 12" wide, 2" high, 25 $\frac{1}{2}$ " deep. Weight Capacity: 75 lbs.


"B" Drawer


Drawer Face Dimensions: 15" wide, 6 $^{11}/_{16}$ " high, 1" thick. Drawer Body Inside Dimensions: 12" wide, 5" high, 25 $^{1}/_{2}$ " deep. Weight Capacity: 75 lbs.

"C" Drawer

Drawer Face Dimensions: 15" wide, 13 $\frac{1}{2}$ " high, 1" thick. Drawer Body Inside Dimensions: 12" wide, 9 $\frac{1}{2}$ " high, 25 $\frac{1}{2}$ " deep. Weight Capacity: 75 lbs.

All 15" wide "C" drawers accept standard hanging files.





PD - C-6001 - v.1.4