


BENCH HIGH BASE CABINET C-2220

Teclab Base Cabinets are constructed of only top quality, heavy-duty, furniture-grade, cold-rolled steel, double-braced and welded at all critical joints; twin full-perimeter frames formed of heavy gauge steel, welded to provide strength and rigidity; heavy-duty drawers that glide effortlessly on precision steel ball bearings; cabinet doors that open and close with authority and precision using self-closing hinges; brushed aluminum pulls that are recessed for clean lines and unobtrusive operation; durable, textured paint finish, in a wide selection of mar-resistant, easy-to-clean colors.





C-2220 FEATURES

Four "A" drawer and two "B" drawer base cabinet. Cabinet Dimensions: 22" wide, 33 ¾" high, 28" deep.


"A" Drawer


Drawer Face Dimensions: 22" wide, 3 $\frac{1}{4}$ " high, 1" thick. Drawer Body Inside Dims.: 19" wide, 2" high, 25 $\frac{1}{2}$ " deep. Weight Capacity: 75 lbs.

Top "A" drawer can be replaced with a writing surface.

"B" Drawer

Drawer Face Dimensions: 22" wide, 6 $^{11/16}$ " high, 1" thick. Drawer Body Inside Dims.: 19" wide, 5" high, 25 $^{11/2}$ " deep. Weight Capacity: 75 lbs.





PD - C-2220 - v.1.3