


## DESK HIGH BASE CABINET C-2105

Teclab Base Cabinets are constructed of only top quality, heavy-duty, furniture-grade, cold-rolled steel, double-braced and welded at all critical joints; twin full-perimeter frames formed of heavy gauge steel, welded to provide strength and rigidity; heavy-duty drawers that glide effortlessly on precision steel ball bearings; cabinet doors that open and close with authority and precision using self-closing hinges; brushed aluminum pulls that are recessed for clean lines and unobtrusive operation; durable, textured paint finish, in a wide selection of mar-resistant, easy-to-clean colors.





#### **C-2105 FEATURES**

# Top "A" drawer, one "C" door base cabinet with LH pull and sliding bottom tray.

Cabinet Dimensions: 22" wide, 27 3/4" high, 28" deep.

#### "A" Drawer

Drawer Face Dimensions: 22" wide, 3  $\frac{1}{4}$ " high, 1" thick. Drawer Body Inside Dims.: 19" wide, 2" high, 25  $\frac{1}{2}$ " deep. Weight Capacity: 75 lbs.

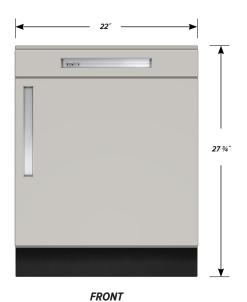
Top "A" drawer can be replaced with a writing surface.

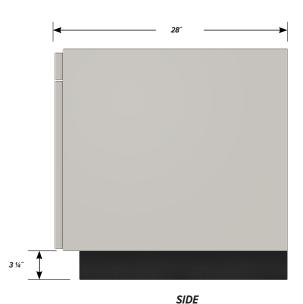
#### "C" Door with Left Hand Pull

Door Face Dimensions: 22" wide, 20 %" high, 1" thick.

### **Sliding Tray**

Dimensions: 19" wide, 2" high, 25 ½" deep. Weight Capacity: 75 lbs.





PD - C-2105 - v.1.3