


BENCH HIGH BASE CABINET C-1538

Teclab Base Cabinets are constructed of only top quality, heavy-duty, furniture-grade, cold-rolled steel, double-braced and welded at all critical joints; twin full-perimeter frames formed of heavy gauge steel, welded to provide strength and rigidity; heavy-duty drawers that glide effortlessly on precision steel ball bearings; cabinet doors that open and close with authority and precision using self-closing hinges; brushed aluminum pulls that are recessed for clean lines and unobtrusive operation; durable, textured paint finish, in a wide selection of mar-resistant, easy-to-clean colors.







C-1538 FEATURES

Open base cabinet with two sliding trays.Cabinet Dimensions: 15" wide, 33 3/4" high, 27" deep

Sliding Tray

Dimensions: 12" wide, 2" high, 25 1/2" deep. Weight Capacity: 75 lbs.





PD - C-1538 - v.1.4